

MICROBIOLOGY WITH CONFIDENCE





IMPROVE PATIENT OUTCOMES Faster and more accurate identification and susceptibility results contribute to improved patient management, reducing the length of hospital stay and associated costs.1-3

bioMérieux provides diagnostic solutions (reagents, instruments, software) which determine the cause of disease to improve patient health.

bioMérieux is a partner you can work with to enhance your antimicrobial stewardship program - providing faster, more accurate and actionable results. Armed with the right identification and susceptibility results, you can improve therapeutic success and patient outcomes.

RESULTS YOU CAN TRUST

AUTOMATED VALIDATION OF EVERY RESULT

VITEK® 2 technology represents a smarter way to automate ID/AST testing. It provides rapid, automatic, standardized validation of every test result with next generation expert software, the ADVANCED EXPERT SYSTEM™.

The VITEK 2 ADVANCED EXPERT SYSTEM software is like having an expert advisor standing by your side. It applies a colored indicator to each isolate that shows the level of confidence in the susceptibility results.

Microbiologists can quickly and confidently report the majority of identification and susceptibility results to clinicians, and focus their attention on only those that require their expertise.4

Green Fully consistent results

Yellow Inconsistent result, review required



Red Unknown phenotype, check results

Purple Phenotype not in database

PROVEN MEDICAL VALUE

MIC* results from a cultured isolate in as little as 5 to 8 hours enables clinicians to quickly optimize antimicrobial therapy and implement infection control policies⁴:

- Reduced length and cost of hospital stay¹⁻³
- Decrease antimicrobial usage and help implement institutional stewardship policies¹⁻⁴
- Right drug in the right dose at the right time

*MIC - Minimum inhibitory concentration:

1. Barenfanger J, Drake C, Kacich G. Clinical and Financial Benefits of Rapid Bacterial Identification and Antimicrobial Susceptibility Testing, J Clin Microbiol. 1999;37(5):1415-1418. 2. Galar A, Leiva J, Espinosa M, Guillén-Grima F, Hemáez S, Yuste JR. Clinical and economic evaluation of the impact of rapid microbiological diagnostic testing. J Infect. 2012;65(4):302-309. 🔳 3. Galar A Yuste JR, Espinosa M, Guillén-Grima F, Hernáez-Grespo S, and Leiva J. Clinical and economic impact of rapid reporting of bacterial identification and antimicrobial susceptibility results of the most frequently processed specimen types. Eur J Clin Microbiol Infect Dis. 2012;31(9):2445-2452 4. LaBombardi, VJ. Maximizing the Use of the Advanced Exper System™ to Improve Patient Care White Paper 2011.



CUSTOMIZE VITEK® 2 TO YOUR NEEDS

With its intuitive customizable reporting and seamless lab connectivity, VITEK 2 easily adapts to your specific needs.

→ RESULTS AT A GLANCE

- Immediate automatic validation and transfer of high confidence results to the LIS (auto-posting) with the ADVANCED EXPERT SYSTEM™ software for faster targeted therapy
- Easy-to-use layout
- Quick access to ID and AST results using the navigation tree and filters
- Rapid result searches by patient, bench, date tested, organism, technician, accession number, etc.

CUSTOMIZED REPORTING

- Create rules based on intuitive "if...then" logic using BioART (Advanced Reporting Tool)
- Eliminates manual report modification
- Automatically adds customized comments and alerts when reporting critical results
- Helps implement your institution's reporting and infection control policies

QUALITY CONTROL MODULE


Manages and reports quality control results

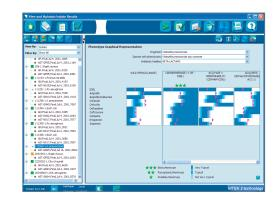
→ CONNECTIVITY

- Connect easily to your Laboratory Information System (LIS) for a bi-directional computer interface
- VILINK® software allows remote support and troubleshooting through a secure connection and enables automatic software, firmware and security updates.

TRANSFORMING DATA INTO ACTIONABLE INFORMATION

- MYLA® software enhances lab operations
- Unique innovative user interface provides consolidated view of sample workflow
- Enables remote access by multiple users simultaneously and connectivity to an existing LIS
- Provides instrument monitoring and remote access to validate patient results
- Consolidates patient results which are accessible from any location
- Real-time cumulative statistical reports (e.g. antibiograms)





VITEK® 2 is designed to make your ID/AST workflow as **rapid** and **reliable** as possible, while providing maximum flexibility and full traceability.












Choose Isolate



Prepare organism suspension and ensure correct McFarland Standard with DENSICHEK® Plus



VITEK 2 Compact: Use ID

suspension to make

AST suspension

VITEK 2/XL: Scan card

VITEK 2/XL: Load cards on instrument for fully automated processing

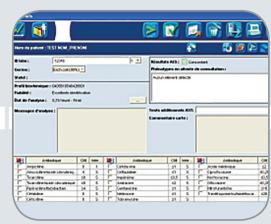


Results in as little as 5 to 8 hours

FOCUS

ON WHAT

MATTERS





VITEK 2 Compact: Cards inoculated inside instrument and manually transferred from filling door to loading door for processing



VITEK 2 Compact: Scan cassette worksheet at the work station

FLEXIBILITY

- The barcoding system improves traceability by linking patient isolates and test cards.
- VITEK 2 allows patient demographics to be linked to microbiology results.
- Simultaneous multi-user access to VITEK 2 systems lets microbiologists finalize results from individual workstations.

RELIABLE AND SAFE

- Proven accuracy with faster results, contributing to improved patient
- Closed system: no aerosols, splattering or spills
- Full traceability with pre-applied barcodes
- Lightweight: reduced waste and biohazard disposal costs while minimizing storage space
- CLSI* compliant AST formulations available producing MICs

BROAD AND EXPANDING ID/AST TEST MENU

IDENTIFICATION CARD TYPES:

- GN (Gram negative bacilli) 162 organisms
- GP (Gram positive cocci & bacilli) 124 organisms
- ANC (anaerobes & Corynebacteria) 89 organisms
- NH (Neisseria & Haemophilus) 32 organisms
- YST (Yeast)
- 54 organisms

ANTIBIOTIC SUSCEPTIBILITY CARD TYPES:**

- Gram negative Bacilli
- 36 antimicrobials and ESBL† test
- Staphylococci &/or Enterococci 24 antimicrobials, 2 high level aminoglycoside screens and ICR^{††} test
- Streptococci
- 13 antimicrobials and ICR test
- Streptococcus pneumoniae 16 antimicrobials
- YST (Yeast) 3 antimicrobials

YST card now with Candida auris **Availability pending registrations as required by local regulatory authority † Extended-spectrum-beta-lactamase * CLSI - Clinical & Laboratory Standards Institute

ANTIMICROBIAL STEWARDSHIP

EMPOWERED BY

RAPID DIAGNOSTICS™







CAPACITY OPTIONS

■ 15, 30, or 60 cards per instrument

CONNECTIONS

2 instruments can be connected to the same PC

DIMENSIONS

23.6" x 28.3" x 26.8" (72 x 68 x 60 cm)

WFIGHT

■ 165 lb (75 kg)

ELECTRICAL REQUIREMENTS

- 100/120 VAC (50-60 Hz)
- or 220/240 VAC (50-60 Hz)

HEAT DISSIPATED

■ 1025 BTU/Hr. (nominal)

ENVIRONMENTAL REQUIREMENTS

- Operating ambient temperature range of 15°C to 30°C
- Operating humidity range: 20% to 80% relative humidity, non-condensing

ALTITUDE

■ up to 2,000 m





CAPACITY OPTIONS

■ 60 cards per instrument

CONNECTIONS

■ 2 instruments can be connected to the same PC

DIMENSIONS

■ 26" x 39" x 28" (100 x 71 x 67 cm)

WEIGHT

■ 240 (110 kg)

ELECTRICAL REQUIREMENTS

- 100/120 VAC (50-60 Hz)
- or 220/240 VAC (50-60 Hz)

HEAT DISSIPATED

■ 512 BTU/Hr. (nominal)

ENVIRONMENTAL REQUIREMENTS

- Operating ambient temperature range of 20°C to 30°C
- Operating humidity range: 20% to 80% relative humidity, non-condensing

ALTITUDE

■ up to 2,000 m





CAPACITY OPTIONS

■ 120 cards per instrument

CONNECTIONS

■ 2 instruments can be connected to the same PC

DIMENSIONS

■ 26" x 55" x 28"(140 x 71 x 67 cm)

WEIGHT

■ 320 lb (145 kg)

ELECTRICAL REQUIREMENTS

- 100/120 VAC (50-60 Hz)
- or 220/240 VAC (50-60 Hz)

HEAT DISSIPATED

■ 682 BTU/Hr. (nominal)

ENVIRONMENTAL REQUIREMENTS

- Operating ambient temperature range of 20°C to 30°C
- Operating humidity range: 20% to 80% relative humidity, non-condensing

ALTITUDE

up to 2,000 m

bioMérieux, Inc.

100 Rodolphe Street Durham, NC 27712 Tel.: (800)682-2666 Fax: (800)432-9682

www.biomerieux-usa.com

